PRAIRIE VIEW A&M UNIVERSITY

October is... Cyber Security Month



Topics

- Passwords
- SPI (Sensitive Personal Information)
- Emails
- Access Control
- Portable devices
 - (Mobile, Thumb, laptop, iPad, Tablet, etc)
- Social Media
- Check your password

Passwords

How do I make a strong password?

- What do I use?
 - Upper Case Letters
 - Lower Case Letters
 - Numbers
 - Special Characters
 - Minimum of 8 Characters
 - No Dictionary Words

- For Example:
 - At least 2 upper case letters (A-Z)
 - At least 2 lower case letters (a-z)
 - At least 2 numbers
 - At least 2 special characters (*\$#-^)

*Note: You should **NOT** start or end your password with numbers or special characters.

Examples of STRONG passwords

- Think of a phrase or sentence that's easy for you to remember.
 - "Look before you leap"
 - Lb4u!3@P
 - "My Brother is 18 at California!"
 - BR18@c!a

DO NOT use

In any form do not use

- Fall20__!
- Summer20__!
- Winter20_ _!
- Spring20__!
- ChangeMe_
- Welcome_

- Password123
- P@ssword1
- Pvamu_ _ _
- Panther_
- PV______

Why do I want a Strong password

- Your password is to secure access to your information
- Your grades, your refunds, your personal information, your class work, your private emails, maybe even some of your parents/spouses information



Hmmm? What can I do with your information? LOTS!

- I can get credit for your ideas
- I can share or sell your personal information
- (Student) I can steal your refund
- (Faculty) I can affect your job by posting my own grades as well as my classmates

Sharing your Password?

- 1. DON'T share your password with others.
- 2. If a helpdesk employee or anyone helping you with your password and ask for your password, ask for theirs if they aren't willing to share should you? NO!
- Refer back to number



SPI (Sensitive Personal Information)

What is it?

- An individual's name, address, or telephone number combined with any of the following:
- Social security number or taxpayer ID number
- Credit or debit card number
- Driver's license number
- Date of birth
- Medical or health information protected under HIPAA
- Student related data protected under FERPA

Why do I care?

- It is the law
 BUSINESS AND COMMERCE CODE
 TITLE 11. PERSONAL IDENTITY INFORMATION
 SUBTITLE B. IDENTITY THEFT
 CHAPTER 521. UNAUTHORIZED USE OF
 IDENTIFYING INFORMATION
- It is a difficult task to stop credit cards and prove you didn't spend the money
- You may end up owing money that you haven't spent

Email Phishing

Phishing scams

- PV will never ask you in an email:
 - Social Security Number
 - Date of Birth
 - Your Password
 - Your User Name or ID
 - Credit/debit card number
- Never respond to an email requesting the above or other personal information, no matter how official it looks.

Outside Companies

- Most companies will NEVER ask you for your password in an email, call them and verify that they sent the email if you do.
- If you receive an email asking for you to reset your password, do not use the link provided in the email. Links given to you means you could end up on a fraudulent site. Go to the company's password change tool.

Something Phishy to think about.

❖ An Intrepidus Group analysis of 69,000 workers around the world found that 23 percent fell for spear phishing scenarios.

http://www.esecurityplanet.com/views/article.php/3875866/Top-Ten-Phishing-Facts.htm.

- Over 500 million phishing emails appear in inboxes every day http://www.wombatsecurity.com/assets/files/PhishPatrol%20White%20Paper_April%202012.pdf
- Every year thousands, if not millions, of people fall for phishing scams http://techknowledgeytoday.blogspot.com/2012/08/what-is-phishing-part-1-online.html
- Phishing is their job they become experts.

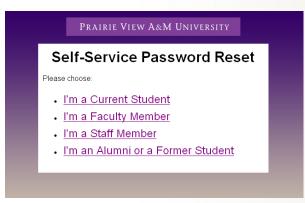
Sample Phishing Email


- From: laila el ghalemi [mailto:promo_car@menara.ma]
- Sent: Tuesday, October 23, 2012 11:31 AM
- Subject: ATTN
- This is from the email account investigation agency, we where set up by the *U.N* working under the CIA (Central Intelligence Agency) Bodies, our *duties is to* monitor and investigate email addresses and mails to prevent individuals from getting scam.
- You are hereby required to forward to this office via email <a href="mailto:emailto:
- Our duties is to fight against scam and terrorism.
- Thanks
- Yours Sincerely
- Capt. Jeffry Adams
- Investigation officer

PV Password tools

Password Management Tool

- Panthertracks (top of PV home page)
- Current Students
- Password Management Tool
 - Who are you?
- Note: Staff
 - Must enroll in tool prior to being locked out or password expiring.





PV Password tools (continued)

Ctrl+Alt+Delete

- Once YOU are logged onto the PV network (on campus computer) this option is available
- Change password
 - Old password
 - New password
 - Confirm the new password
- In person (with picture ID) if the other options didn't work
 - S.R. Collins Room 106
 - Monday Friday 8am-4pm
 - Distance Learning may call 936-261-9300 (Monday Friday 8am-4pm)

Access Control

Don't sign on for someone else.



YOU will be held accountable.

Sign off when your done.

To Lock the Computer

 Press the Windows+L key on the computer keyboard.



 Lock the computer when you need to step away in an unsecured area.

Portable devices

(Mobile, Thumb, laptop, iPad, Tablet, etc)

- Keep track of your portable device(s), especially those flash drives
- Password protect each device
- Back up anything that's important to you.
 - Papers/essays, Projects, Research data,
 Pictures, Music files, and more...

Social Media Can...

(Facebook, Twitter, Linkedin)

- Accidentally expose personal/confidential information
- Lead to copyright infringement
- Keep in mind... your online activity is not anonymous and it is traceable
- Expose your computer to malware


Check your password

- We have a few computers for you to do this now at the back of the room.
 - https://www.microsoft.com/security/pcsecurity/password-checker.aspx
 - http://www.passwordmeter.com



THINK BEFORE YOU CLICK!

Questions?





Contact Information

Information Security Officer

936-261-2126